



### **GETTING AROUND THE VENUE**







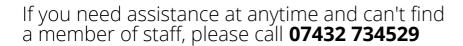


The nearest accessible parking for Blackfriars is LadyBellegate Street Car Park, GL1 2HN. Which has **7** accessible parking spaces out of 28. The accessible car parking spaces face opposite the customer entrance of Blackfriars.

Heading to the venue from the car park we have a cobbled pavement, but also a closed off road if the pavement is too uneven.

On approaching our customer entrance, we have a **wheelchair ramp** which leads to the gate. The gravel walkway is currently loose, so may be difficult for some wheelchair users.

If you require an alternative entrance, please let a member of our team know before your visit and we can arrange this for you.










### **GETTING AROUND THE VENUE**





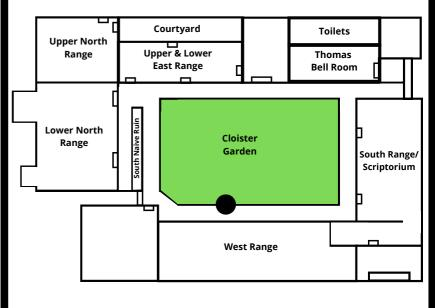




Once you are down the gravel path, the Cloister Garden has a stone path around the outside of it leading to the 3 main parts of the site; The Scriptorium straight ahead and The East Range & The North Range, to your left as you walk through the gate.

Some areas are uneven, so please be careful. The easiest route is to turn left through the gate and towards **The East Range**.

#### SITE MAP



If you need assistance at anytime and can't find a member of staff, please call **07432 734529** 





### **GETTING AROUND THE VENUE**

## **Lower-East Range**

Access to the Lower-East Range is via a flat surface. In the first part of the Lower-East there is a ramp going down to a lower level and a ramp leading to the outside courtyard.

Access to the toilets is via 9 steps or an accessible lift.

# **Upper-East Range**

To get to the Upper-East Range, there is an accessible lift. There is also a short flight of **9 steps** leading to a level landing, then **11 steps** leading to the Upper-East Range entrance.

Both stairs have handrails on both sides.

# Lower-North Range

Access to the Lower-North Range is via a flat surface with a slight downward gradient. The floor inside is level, with one raised area of rubble on the far north side of the floor..

Access to the toilets is via 9 steps or an accessible lift in the Lower-East Range

# Upper-North Range

Access to the Upper-North Range is via **5 steps** or an **Accessible Lift**. There are also **9 steps** at the back of the Upper-North Range, from/to the car park, which is a fire-exit.

Access to the toilets is via 9 steps or an accessible lift in the Lower-East Range

If you need assistance at anytime and can't find a member of staff, please call **07432 734529** 



### **Accessibility Map**

### **GETTING AROUND THE VENUE**

### **Thomas Bell Room**

Access to the Thomas Bell Room is via an accessible lift or a short flight of **9 steps** leading to a level landing. The stairs have handrails on both sides

Access from the road can be arranged. This will be via our **Commercial Road** entrance, via a double set of steel gates.

# Scriptorium

Access to the Scriptorium is via a flat surface, there are however a couple of looser floor tiles in the approach. Be aware of these.

Access to the Scriptorium is only with supervision from a member of staff. The area has low-lighting levels and a slight slope to the floor.

There is currently no access to the first floor.











If you need assistance at anytime and can't find a member of staff, please call **07432 734529** 

